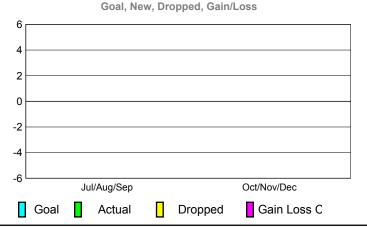


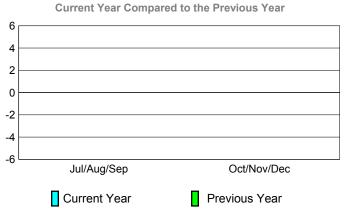
# | CLUBS | Clubs | Clubs | Clubs | 2010-2011 | Clubs | 2010-2011 | Clubs | Club

Month	New Club <u>Goal</u>	Actual New <u>Clubs</u>	Actual Dropped <u>Clubs</u>	Gain/ Loss of <u>Clubs</u>	Gain/ Loss of <u>Clubs</u>
Jul/Aug/Sep	0	0	0	0	0
Oct/Nov/Dec	0	0	0	0	0
Totals	0	0	0	0	0


## Club Results 2010-2011



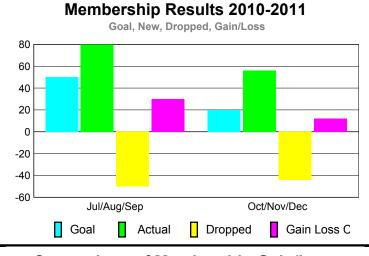
### **Comparison of Club Gain/Loss**

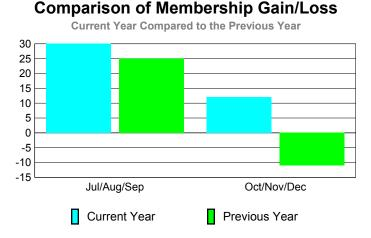


#### YTD Status Quo Clubs 2010-2011



#### <u>Membership</u> 2010-2011 2009-2010 Net Actual Actual Gain/ Gain/ Memb New Dropped Loss of Loss of Month Goal Memb Memb Memb Memb Jul/Aug/Sep 50 80 -50 30 25 Oct/Nov/Dec 20 56 -44 12 -11 Totals 42 14 70 136 -94





#### **Gender Comparison 2010-2011**

